WARRIOR SPI HPBY LED Industrial Bay Light







Power and Performance

High lumen output up to 34,000 lumens and a range of beam patterns to effectively light up large open areas such as warehouses.



Robust and Durable

Robust and durable construction from marine grade aluminium and with a wide operating temperature for even the most challenging conditions.



Retrofittable and Modular

Designed to directly replace traditional discharge light sources up to 400W SON. The modular design allows easy access to key components and the ability to mount the PSU remotely (contact Raytec for details).



Controllable

DALI 2.0 Dimmable as standard for precise and flexible control of lighting assets.



All Raytec luminaires are provided with an industry leading 5 year warranty and have an expected useful life in excess of 10 years. See Warranty Statement for details.



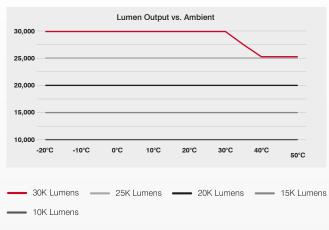
Technical Specifications

Electrical	20K	25K	30K		
Input	150-264V 50/60Hz AC/DC 110V variant available - please contact Raytec				
Power	200W	250W	300W		
Termination	Incoming terminal block suitable for looping 4 core 4mm ² cable (6mm ² available - POA)				
Power Factor	>0.95				
Cable Entries	2xM20 as standard (other entries available upon request), dispatched complete with one blanking plug				

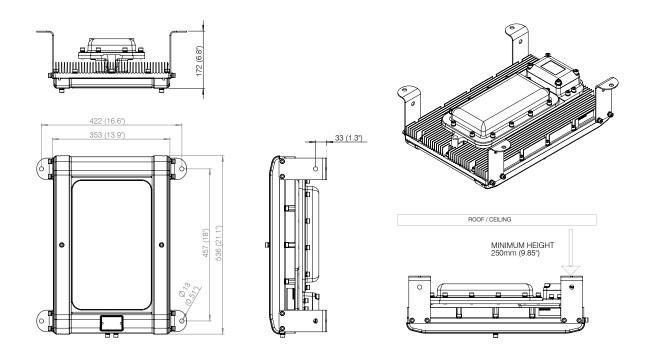
Optical	20K	25K	30K		
Beam Patterns	30° x 30° or 60° x 60° or 90° x 90°				
Lumen Output (Up to)	22,971lm	28,713lm	34,456lm		
LED Type	Platinum Elite SMT LEDs				
Number of LEDs	24				
CRI	70+				
Colour Temperature	5,700K				
Automatic Thermal Cutback Feature	Refer to the graph below				

Mechanical	20K	25K	30K	
Burning Position		Universal		
IP Rating		IP66		
Temperature Range		-50°C to +50°C		
Weight		23.5kg (51.8lbs)		
Enclosure	Marine grade aluminium epoxy powder	coated, toughened glass, all external fasteners and	brackets are marine grade stainless steel	
Unit Colour	Silver (RAL 9006)			
Dimensions	536 x 422 x 172mm (21.1 x 16.6 x 6.8")			
Mounting	Ceiling mount bracket (see dimension drawings on page 3)			

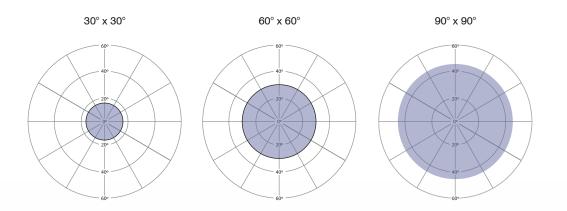
Automatic Thermal Cutback Feature



Product Dimensions



Beam patterns - Circular



Part Code Builder

SPARTAN High Power Bay

Example - SPI-HPBY15K-W-9090						
Family	Model	Light Type	Optics	Power	Entry	
SPI	HPBY20K	W- White Light	3030	Not Stated - 150-264ac	Not Stated - M20	
	HPBY25K		6060	110 - 110V-277Vac	M25	
	HPBY30K		9090			